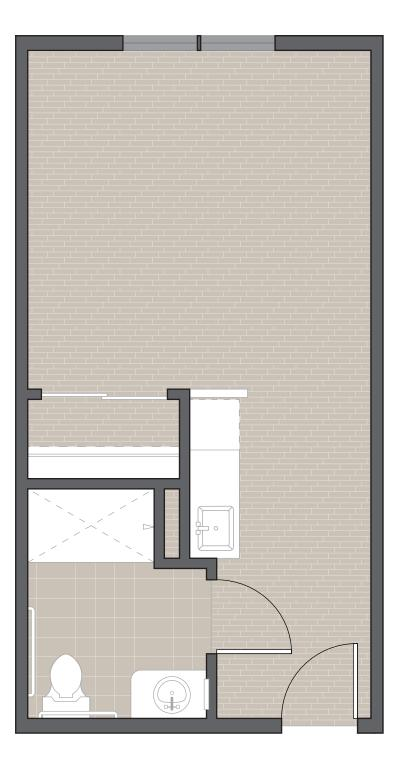


Marquis Hope Village Assisted Living Studio Floor Plan The best, rest of your life.

STUDIO - 350 SQ. FT., 392 SQ. FT.



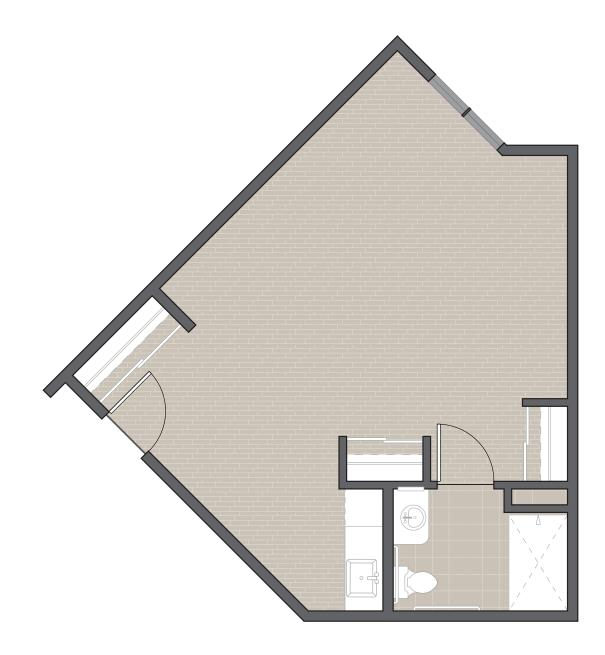
Marquis Hope Village marquiscompanies.com

1589 South Ivy Canby, Oregon 97013



Marquis Forest Grove Assisted Living Studio FloorPlan The best, rest of your life.

DELUXE STUDIO - 536 SQ. FT.



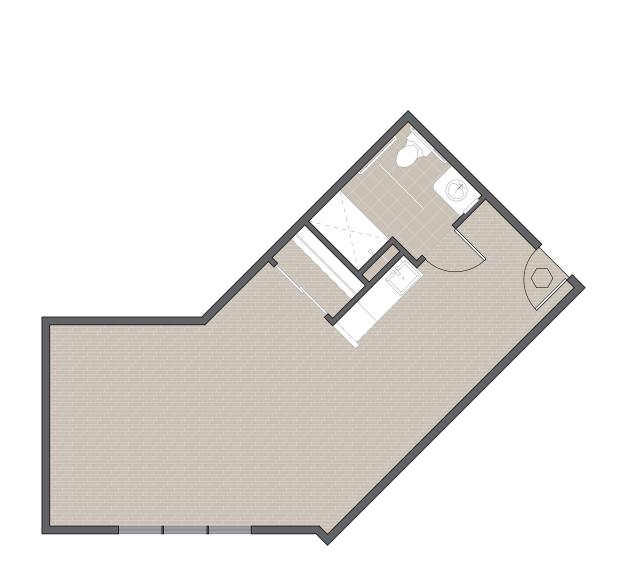
Marquis Hope Village marquiscompanies.com

1589 South Ivy Canby, Oregon 97013



Marquis Forest Grove Assisted Living Studio Floor Plan The best, rest of your life.

STUDIO SUITE - 610 SQ. FT.



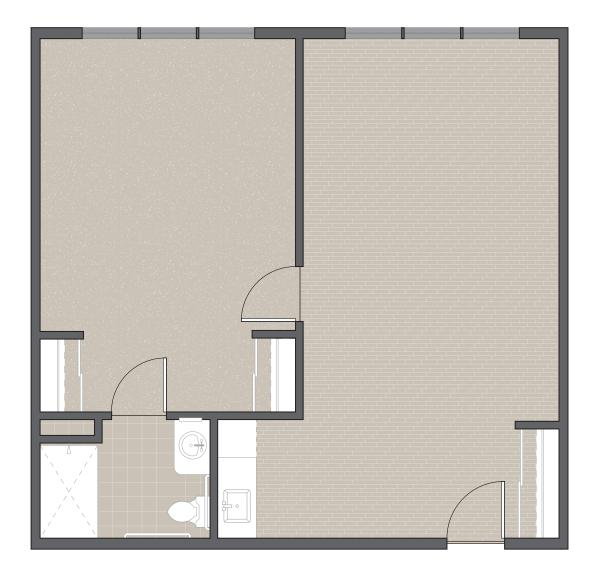
Marquis Hope Village marquiscompanies.com

1589 South Ivy Canby, Oregon 97013



Marquis Hope Village Assisted Living One Bedroom Floor Plan The best, rest of your life.

DELUXE ONE BEDROOM - 738 SQ FT., 756 SQ FT., 784 SQ. FT.



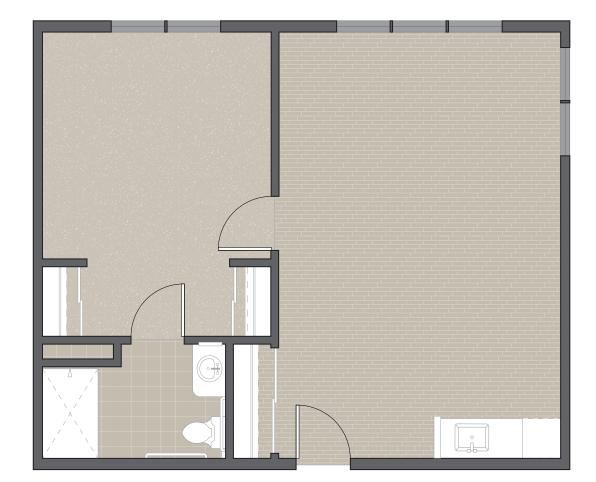
Marquis Hope Village marquiscompanies.com

1589 South Ivy Canby, Oregon 97013



Marquis Hope Village Assisted Living One Bedroom Floor Plan The best, rest of your life.

STANDARD ONE BEDROOM - 738 SQ. FT.



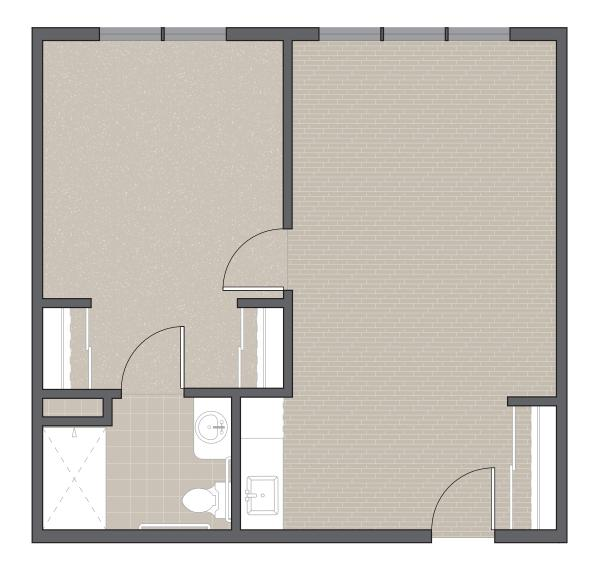
Marquis Hope Village marquiscompanies.com

1589 South Ivy Canby, Oregon 97013



Marquis Hope Village Assisted Living One Bedroom Floor Plan The best, rest of your life.

ONE BEDROOM SUITE - 886 SQ. FT.

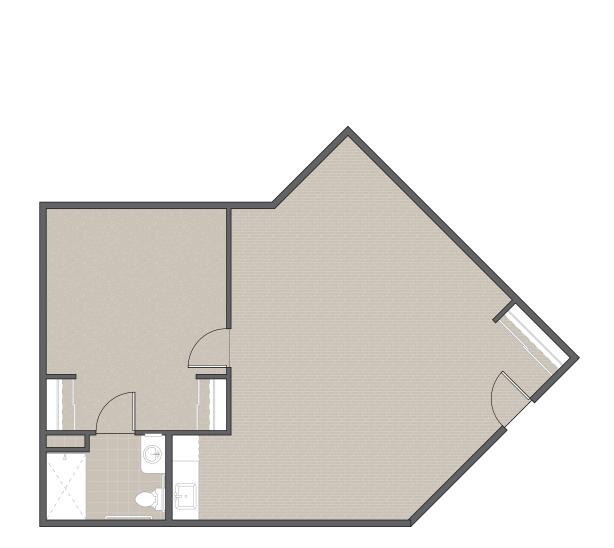


Marquis Hope Village marquiscompanies.com

1589 South Ivy Canby, Oregon 97013



Marquis Hope Village Assisted Living One Bedroom Floor Plan The best, rest of your life. 1 BEDROOM SUITE - 733 SQ. FT.



Marquis Hope Village marquiscompanies.com

1589 South Ivy Canby, Oregon 97013



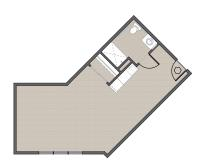
Marquis Hope Village Assisted Living The best, rest of your life

STUDIO FLOOR PLAN 350 SQ. FT., 392 SQ. FT.

DELUXE STUDIO FLOOR PLAN 536 SQ. FT.

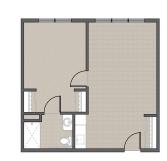


STUDIO SUITE FLOOR PLAN 610 SQ. FT.

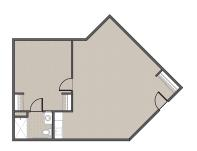


STANDARD ONE BEDROOM FLOOR PLAN 625 SQ. FT.





ONE BEDROOM SUITE FLOOR PLAN 733 SQ. FT.



Marquis Hope Village marquiscompanies.com 1589 South Ivy Canby, Oregon 97013

ph 503-359-1129 fax 503-357-4449

ONE BEDROOM SUITE FLOOR PLAN

886 SQ. FT.

DELUXE ONE BEDROOM FLOOR PLAN 738 SQ. FT., 756 SQ. FT., 784 SQ. FT.

